


HPP270 Series Probes for Hydrogen Peroxide, Humidity, and Temperature Measurement



Features

- Basic probe option HPP271 for H₂O₂ vapor concentration measurement
- Advanced probe option HPP272: compact 3-in-1 probe with realtime measurement of H₂O₂ vapor concentration, humidity, and temperature
- Superior long-term stability and repeatability with proprietary PEROXCAP[®] technology
- Corrosion-resistant stainless steel housing (IP65)
- Traceable calibration certificate
- Standalone probe with digital Modbus RTU over RS-485 or 2 analog outputs
- Compatible with Vaisala Insight PC software and Indigo transmitters

The Vaisala PEROXCAP® Hydrogen Peroxide, Humidity, and Temperature Probe HPP270 series probes HPP271 and HPP272 are designed for demanding hydrogen peroxide bio-decontamination where repeatable, stable, and accurate measurement is essential. HPP270 series probes are suitable for a variety of applications such as isolator, material transfer hatch, and room bio-decontamination.

Up to Three Measurements in One Compact Unit

The advanced HPP272 probe option provides all the parameters you need to measure during bio-decontamination processes: hydrogen peroxide vapor, temperature, and humidity as relative saturation and relative humidity.

Repeatable Measurement for Highly Condensing Environments

Intelligent measurement technology including the chemical purge function helps to maintain accuracy between calibrations in challenging H₂O₂ environments. The purging process involves rapid heating of the sensor to remove possible contamination. The PEROXCAP sensor used in the HPP270 series probes is warmed, which prevents condensation from forming on the sensor. This provides reliable measurement even in condensing conditions.

Relative Saturation for Comprehensive Humidity Monitoring

Similar to water, H_2O_2 vapor affects the humidity level of the decontaminated air. The advanced HPP272 probe option enables the measurement of relative saturation, which indicates the total humidity level caused by water vapor and H_2O_2 vapor together. This tells you reliably when the bio-decontaminated air starts to condense.

Indigo and Insight Compatible

Vaisala Indigo transmitters provide additional features such as analog and digital outputs, relays, and a smartphone configuration interface. For easy-to-use access to configuration, calibration, and adjustment, the probe can be connected to Vaisala Insight PC software. See www.vaisala.com/indigo and www.vaisala.com/insight.

Traceable Calibration at Vaisala

Every probe and sensor is manufactured and individually calibrated at Vaisala world-class facilities.

Available traceable calibration certificates: 2 points for H_2O_2 , 3 points for humidity, 1 point for temperature.

HPP271 Technical Data

Measurement Performance

Sensor	PEROXCAP®
Measurement range	0 2000 ppm
Measurement temperature range	+5 +50 °C (+41 +122 °F)
Repeatability at +25 °C (+77 °F) up to 500 ppm $\rm H_2O_2$	±10 ppm
Accuracy (including non-linearity, hysteresis, and repeatability) at +10 +25 $^\circ\text{C}$ (+50 +77 $^\circ\text{F}$) , 10 2000 ppm H_2O_2	±10 ppm or 5 % of reading (whichever is greater)
Factory calibration uncertainty, at +25 °C (+77 °F), 500 ppm $\rm H_2O_21$	±10 ppm
Response time (T ₆₃)	70 s
Other Parameters	
H ₂ O ppm by volume	

1) Defined as ±2 standard deviation limits. See also calibration certificate.

Inputs and Outputs

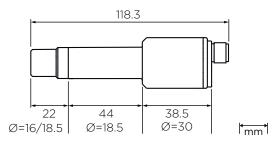
Operating voltage	Digital output: 15 30 VDC Analog output: 15 25 VDC	
Current Consumption at +25 °C (+77 °F)		
In digital mode	Max. 10 mA	
In analog mode	Max. 50 mA	
During purge	Max. 250 mA	
Digital Output		
Interface	RS-485, not isolated; do not use termination on the RS-485 line	
Communication protocol	Modbus RTU v.1.02	
Analog Output		
Outputs	2 × 4 20 mA 3-wire current outputs	
Max. load	500 Ω	

Operating Environment

Operating temperature	+0 +70 °C (+32 +158 °F)
Storage temperature	-20 +70 °C (-4 +158 °F)
Ambient pressure	Normal atmospheric pressure
EMC compliance	EN/IEC 61326-1, Industrial Environment

Mechanical Specifications

IP rating	IP65
Connector	M12/5 male
Materials	
Probe body	AISI316L stainless steel
Filter cap	Porous PTFE



HPP271 Dimensions

Spare Parts and Accessories

USB cable for PC connection ¹⁾	242659
Probe cable with open wires (1.5 m)	254294SP
Probe cable with open wires (3 m)	254295SP
Probe cable with open wires (5 m)	254296SP
Probe cable with open wires (10 m)	254297SP
Filter	DRW246363SP
Gland set for through-wall installation, HPP271	HPP271MOUNTINGSET1
Flange for through-wall installation, HPP271	HPP271MOUNTINGSET2
Wall mount for HPP271 and HPP272	HPP272WALLMOUNT
Transmitters	
Indigo transmitters	See www.vaisala.com/indigo

1) Vaisala Insight software for Windows available at www.vaisala.com/insight

CE

HPP272 Technical Data

Measurement Performance

Hydrogen	Peroxide

Hydrogen Peroxide	
Sensor	PEROXCAP®
Measurement range	0 2000 ppm
Measurement temperature range	+5 +50 °C (+41 +122 °F)
Repeatability at +25 °C (+77 °F) up to 500 ppm $\rm H_2O_2$	±10 ppm
Accuracy (including non-linearity, hysteresis, and repeatability) at +10 +25 °C (+50 +77 °F) , 10 2000 ppm H ₂ O ₂	±10 ppm or 5 % of reading (whichever is greater)
Factory calibration uncertainty, at +25 °C (+77 °F), 500 ppm $\rm H_2O_2$ $^{1)}$	±10 ppm
Response time (T ₆₃)	70 s
Relative Saturation	
Measurement range	0 100 %RS
Measurement temperature range	+5 +50 °C (+41 +122 °F)
Repeatability at +25 °C (+77 °F), 500 ppm $\rm H_2O_2$	±0.5 %RS
Accuracy (including non-linearity, hysteresis, and repeatability) at +25 °C (+77 °F):	±4 %RS
Factory calibration uncertainty, at +25 °C (+77 °F), 500 ppm $\rm H_2O_2$ $^{1)}$	±2 %RS
Relative Humidity	
Measurement range	0 100 %RH
Measurement temperature range	+5 +70 °C (+41 +158 °F)
Accuracy (including non-linearity, hysteresis, and	d repeatability):
at 0 ppm H_2O_2 , 0 90 %RH, +25 °C (77 °F)	±1%RH
over full H_2O_2 and temperature measurement range:	±2 %RH
Response time (T ₆₃)	20 s
Factory calibration uncertainty, at +25 °C (77 °F)	, 0 ppm H ₂ O ₂ : ¹⁾
at 0 95 %RH	±1%RH
Temperature	
Sensor	Pt-1000 RTD Class F0.1
Accuracy over temperature range	±0.2 °C (±0.36 °F)
Other Parameters	

Other Parameters

Absolute H_2O_2 and H_2O , H_2O ppm by volume, water vapor saturation pressure (H_2O and $H_2O+H_2O_2$), dew point temperature, vapor pressure (H_2O and H_2O_2)

1) Defined as ±2 standard deviation limits. See also calibration certificate.

Operating Environment

Operating temperature	+0 +70 °C (+32 +158 °F)
Storage temperature	-20 +70 °C (-4 +158 °F)
Ambient pressure	Normal atmospheric pressure
EMC compliance	EN/IEC 61326-1, Industrial Environment

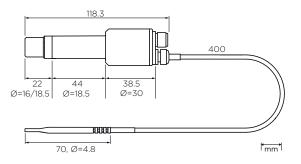
CE

Inputs and Outputs

Operating voltage	Digital output: 15 30 VDC Analog output: 15 25 VDC	
Current Consumption at +25 °C (+77 °F)		
In digital mode	Max. 10 mA	
In analog mode	Max. 50 mA	
During purge	Max. 250 mA	
Digital Output		
Interface	RS-485, not isolated; do not use termination on the RS-485 line	
Communication protocol	Modbus RTU v.1.02	
Analog Output		
Outputs	2 × 4 20 mA 3-wire current outputs	
Max. load	500 Ω	

Mechanical Specifications

IP rating	IP65
Connector	M12/5 male
Materials	
Probe body	AISI316L stainless steel
Filter cap	Porous PTFE
Temperature probe	AISI316L stainless steel
Temperature probe cable	PTFE



HPP272 Dimensions

Spare Parts and Accessories

USB cable for PC connection ¹⁾	242659
Probe cable with open wires (1.5 m)	254294SP
Probe cable with open wires (3 m)	254295SP
Probe cable with open wires (5 m)	254296SP
Probe cable with open wires (10 m)	254297SP
Filter	DRW246363SP
Gland set for through-wall installation, HPP272	HPP272MOUNTINGSET1
Flange for through-wall installation, HPP272	HPP272MOUNTINGSET2
Wall mount for HPP271 and HPP272	HPP272WALLMOUNT
Indigo transmitters	See www.vaisala.com/indigo

1) Vaisala Insight software for Windows available at www.vaisala.com/insight

Published by Vaisala | B211644EN-D © Vaisala 2018

All rights reserved. Any logos and/or product names are trademarks of Vaisala or its individual partners. Any reproduction, transfer, distribution or storage of information contained in this document is strictly prohibited. All specifications — technical included — are subject to change without notice.

