


Expertise Applied Answers Delivered



Portable & corded power tools



Appliances



Users must independently evaluate the suitability of and test each product selected for their own specific applications. It is the User's sole responsibility to determine fitness for a particular system or use based on their own performance criteria, conditions, specific application, compatibility with other components, and environmental conditions. Users must independently provide appropriate design and operating safeguards to minimize any risks associated with their applications and products. Littelfuse products are not designed for, and may not be used in, all applications. Read complete Disclaimer Notice at: www.littelfuse.com/disclaimer-electronics.

Many battery powered devices, in very different applications, share similar safety and control elements





Global power tool market statistics & drivers

Market Trends and Drivers

The global power tool market is growing at a CAGR of 8.5% between 2019 to 2026 (~200 M-units).

Cordless power tools experiencing rapid growth representing 50% share of electric power tools shipments.

The major factor driving the adoption of battery power tools is their portability, which enables the user to operate them without the need for external power supply

Demand for longer run-times and lighter systems resulting in battery packs shifting to Li-ion battery chemistry similar to other mobile electronics

Li-ion batteries require additional safety considerations and battery management compared to NiCd & NiMH based systems

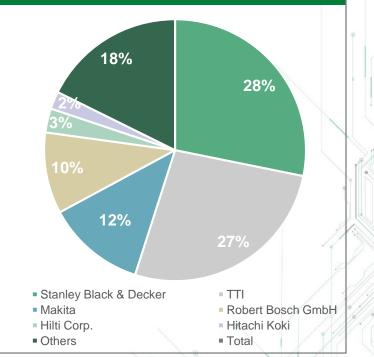
Brushless DC motors are preferred for higher Whr power tools for better reliability/longevity, smaller size and improved output performance.

Source: PressureWashr March 2018 report Tool Industry Behemoths

*Based on LIB market trend. Estimating an average of 5 cells/ pack, we divided total unit shipments of cells/year by 5 to get total unit shipments of power tools.



Global Power Tools Market Share



Source: LIB market trend, alliedmarketresearch

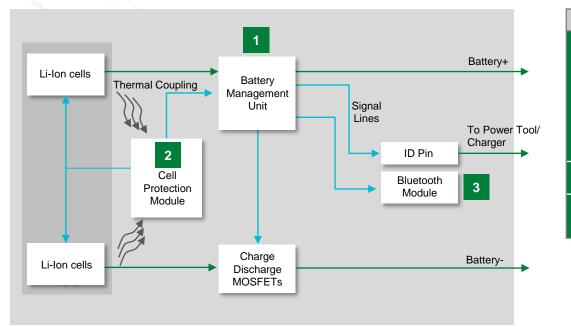
Battery packs used in power tools & appliances





Series

Basic power tool or appliance battery pack architecture



| | reenneregy | Conco | | |
|---|--------------------|----------------------------------|--|--|
| 1 | Fuse | <u>Midi Fuse, BF1 , 881, 688</u> | | |
| | TVS diode | <u>SMF, SMF4L</u> | | |
| | PPTC, Fuse | <u>nanoSMD, 0805L</u> | | |
| | Battery protectors | | | |
| 2 | NTC* | KC series | | |
| 3 | TVS diode array | <u>SP3021, SP1007</u> | | |

* Thermally coupled with Li-lon cells.

Technology

Acronyms:

NTC: negative temperature co-efficient

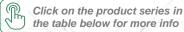
MOV: metal oxide varistor

TVS: transient voltage suppressor

PPTC: polymeric positive temperature co-efficient





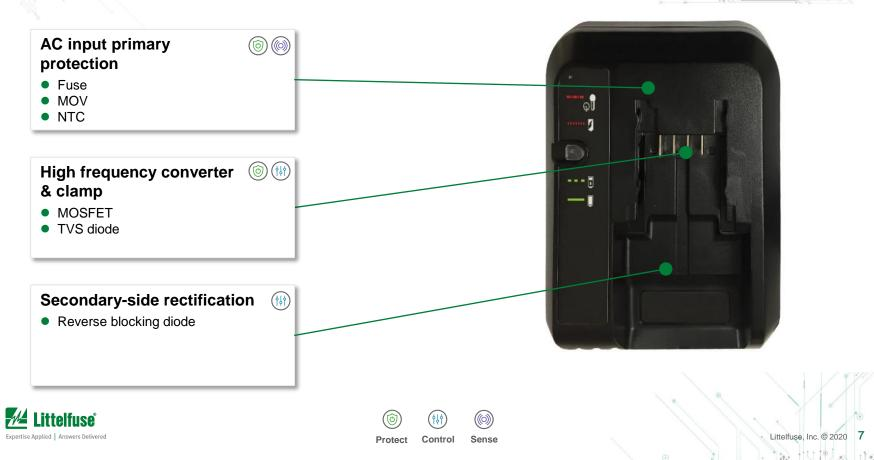


Typical products for tools & appliances battery packs

| | Technology | Function in Application | Series | Benefits | Features |
|---|--------------------|--|--|---|---|
| 1 | Fuse | Protect cells from high currents due to external shorts | <u>Midi Fuse, BF1 , 881,</u> <u>688</u> | Reduces customer qualification time by complying with 3 rd party safety standards such as UL/IEC | 3 rd party compliance UL/IEC, low internal resistance, shock safe, vibration resistant |
| | TVS Diode | Protects battery pack from over- voltage condition due to abnormal charging conditions | <u>SMF, SMF4L</u> | Improves system reliability by protecting downstream components from transients on power lines | Excellent clamping capability |
| | PPTC, Fuse | Protect cells and BMS MOSFET from high currents due to external shorts | <u>nanoSMD, 0805L</u> | Reduces customer qualification time by complying with 3 rd party safety standards such as UL/IEC SMD form-factor allows for compact design | Surface mountable, resettable (PPTC), compatible with lead-free solder process per IEC standards, |
| | Battery protectors | Dual overcurrent and overvoltage protection | <u>ITV</u> | Increases assemble efficiency | Surface mountable; UL and TUV certified |
| 2 | NTC | Temperature monitoring of battery pack during charging & discharging cycles. | KC series | Provides accurate temperature reading for enabling safe device operation | Kynar insulated lead wires, small form factor, fast thermal response |
| 3 | TVS diode array | Protects IC from ESD | <u>SP3021, SP1007</u> | Protects end user from electrical shocks and physical harm | Hermetically sealed, custom designed sensitivity |



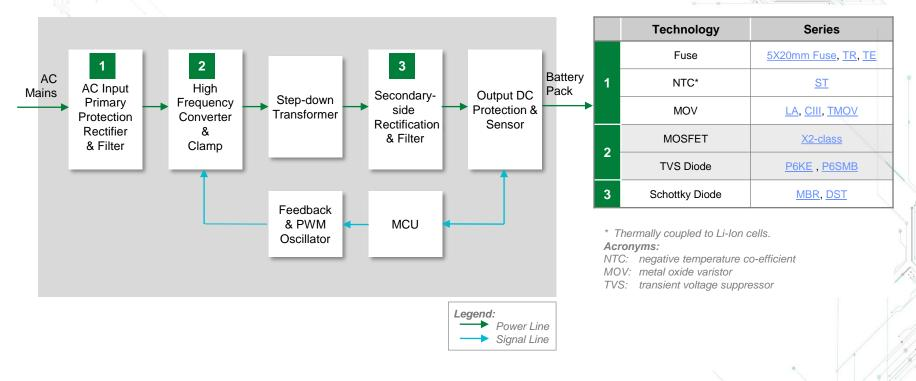
Functional elements in power tool charger



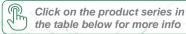


Click on the product series in the table below for more info

Power tool charger protection architecture





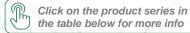


Potential Littelfuse products for power tool charger

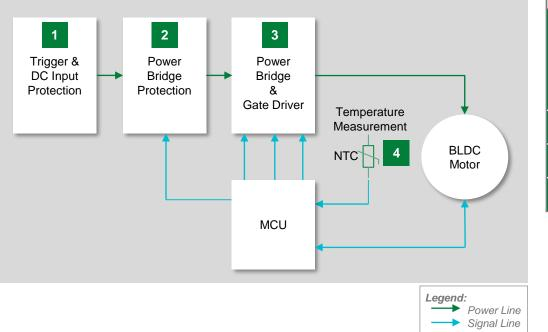
| | Technology | Function in Application | Series | Benefits | Features |
|---|----------------|--|----------------------------|---|---|
| 1 | Fuse | Protects power stage from overcurrent | 5X20mm Fuse, TR, TE | Reduces customer qualification time by complying with third party safety standards such as UL/IEC | Third party compliance UL/IEC, low internal resistance, shock safe, vibration resistant |
| | NTC | Protects power stage from high inrush current | <u>ST</u> | Improves system reliability | Small form factor, fast thermal response |
| | MOV | Protects power unit from voltage surges such as lighting, transients | <u>LA, CIII, TMOV</u> | Reduces customer qualification time by complying with third party safety standards such as UL/IEC | High energy absorption capability: 40 J – 530 J (2 ms) |
| 2 | MOSFET | High switching speed in power supply units | X2-class | Fast response time and lower heat signature | Low Rds(on), dv/dt ruggedness |
| | TVS Diode | Protects power unit from voltage transients | <u>P6KE</u> , <u>P6SMB</u> | Improves system reliability by protecting downstream components from transients on power lines | Excellent clamping capability |
| 3 | Schottky Diode | Rectification and blocking in power supply units | <u>MBR, DST</u> | Enables the design of high efficiency power supplies | Ultra low forward voltage drop, high frequency operation |







BLDC motor protection architecture



| | Technology | Series | |
|---|-------------|------------------------|--|
| | Fuse | <u>1206SFH, 501</u> | |
| 1 | TVS Diode | <u>SMAJ, SMBJ, 5KP</u> | |
| | Reed Switch | MDSR-10, MDSM-10 | |
| 2 | NTC* | KC series | |
| 3 | MOSFET | Gen2 | |
| 4 | NTC | KC series | |

* Thermally coupled to Li-lon cells. Acronyms:

NTC: negative temperature co-efficient

TVS: transient voltage suppressor





Click on the product series in the table below for more info

Select Littelfuse products for BLDC motor protection

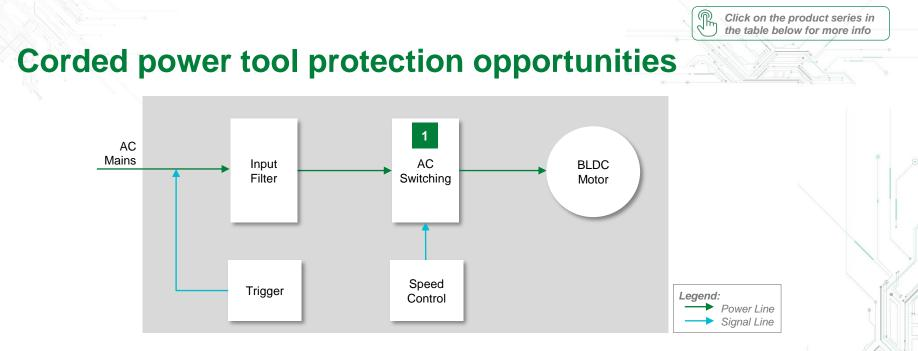
| | Technology | Function in Application | Series | Benefits | Features | |
|---|-------------|---|------------------------|---|---|--|
| | Fuse | Protects battery and downstream controller from damage due to inrush current due to motor shorting or external shorts at contacts | <u>1206SFH, 501</u> | Reduces customer qualification time by complying with third party safety standards such as UL/IEC | Third party compliance UL/IEC, low internal resistance, shock safe, vibration resistant | |
| 1 | TVS diode | Protect battery pack from voltage transients | <u>SMAJ, SMBJ, 5KP</u> | Improves system reliability by protecting downstream components from transients on power lines | Excellent clamping capability | |
| | Reed Switch | Provides control signal to turn on and off the motor | MDSR-10, MDSM-10 | Contamination resistant, compact design | Switch up to 200Vdc or 0.5A at up to 10W,10 ¹² Ohms insulation resistance | |
| 2 | NTC | Temperature sensing of Power MOSFET | KC series | Provides accurate temperature (component/ambient) for enabling safe device operation | High reliability, small form factor, fast thermal response | |
| 3 | MOSFET | Part of inverter of brushless DC motor for high frequency switching | <u>Gen2</u> | Improves system efficiency and enables compact design | Very low Rds(on), High current capability | |
| 4 | NTC | Temperature sensing To prevent motor damage due to over-heating | KC series | Provides accurate temperature (component/ambient) for enabling safe device operation | High reliability, small form factor, fast thermal response | |



Corded power tools contain fewer electronic components

11-





| | Technology | Function in Application | Series | Benefits | Features |
|---|------------|--|------------------------|--|---|
| 1 | TRIAC | High power AC switching and speed control | Qxx25xHx/ QJxx25xHx | AC switching and efficient speed control, reduced need of heat sinking | High Tj (150°C), internally isolated packages (mechanically and thermally robust) |



Standards for power tool equipment

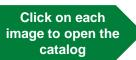
| Standard | Title | General Scope | Region | |
|----------------------|---|--|-------------------------|--|
| IEC/UL 62841-1 | Safety standards for Transportable Hand-Held Motor Operated Electric Power Tools | IEC 62841-1 compliance testing deals with the hazards presented by tools. The standard covers tools with rated voltage is not more than 250 V for single-phase A.C. or D.C. and 480V for three-phase A.C. The rated input is not more than 3 700W" | Global/North America | |
| IEC 62133-2/UL 62133 | Safety standards for Li-Ion Secondary Cells and Batteries | Evaluating protection during various battery fault scenarios | Global/North America | |
| UL 2595 | General Requirements for Battery-Powered Appliance | The standard covers the safe functioning of lithium-ion battery systems and lithium-ion cells employed in battery systems. The maximum rated voltage for appliances and battery packs is 75 Vdc | North America | |
| UL 1642 | Lithium Batteries | Both are Safety standard that deal with cells and small portable batteries. | North America | |
| UL 2054 | Household and Commercial batteries | UL1642 deals with individual cells while UL2054 is for small rechargeable battery packs. | North America | |
| IEC 62281 | Safety of Primary and Secondary Lithium Cells and Batteries during transport | This standard specifies test methods and requirements for primary and secondary (rechargeable) lithium cells and batteries to ensure their safety during transport other than for recycling or disposal. | Global | |
| JIS C8714 | Safety Tests for Portable Li-Ion secondary cells and Batteries | Covers safety testing of Li-ion storage batteries (single cell and multiple cell) for portable electronic devices | Japan | |
| ANSI C18.2M | Portable Rechargeable Cells and Batteries | Defines safety standards for portable cells and batteries. It is specific to two distinct chemistry systems: lithium ion and nickel | North America | |



Additional information can be found on littelfuse.com

Power Semiconductor

MA Littelfus



Catalog

Diode Array

TVS |

Circuit Protection

Selection Guide

🖊 Littelfuse

Expertise Applied Answers Delivered



14 Littelfuse

Sensor Selection Guide

Small appliances spotlight



Small appliances: continued evolution with more

ESD Protection

WIXYS

Local resources supporting our global customers



Expertise Applied | Answers Delivered

Littelfuse

Partner for tomorrow's electronic systems

Broad product portfolio

A global leader with a broad product portfolio, covering every aspect of protection, sensing, and control

Application expertise

Our engineers partner directly with customers to help speed up product design and meet their unique needs

Global customer service

Our global customer service team is with you to anticipate your needs and ensure a seamless experience



Compliance & regulatory expertise

To help customers in the design process to account for requirements set by global regulatory authorities

Testing capabilities

To help customers get products to market faster, we offer certification testing to global regulatory standards

Global manufacturing

High-volume manufacturing that is committed to the highest quality standards

This document is provided by Littelfuse, Inc. ("Littelfuse") for informational and guideline purposes only. Littelfuse assumes no liability for errors or omissions in this document or for any of the information contained herein. Information is provided on an "as is" and "with all faults" basis for evaluation purposes only. Applications described are for illustrative purposes only and Littelfuse makes no representation that such applications will be suitable for the customer's specific use without further testing or modification. Littelfuse expressly disclaims all warranties, whether express, implied or statutory, including but not limited to the implied warranties of merchantability and fitness for a particular purpose, and non-infringement. It is the customer's sole responsibility to determine suitability for a particular system or use based on their own performance criteria, conditions, specific application, compatibility with other components, and environmental conditions. Customers must independently provide appropriate design and operating safeguards to minimize any risks associated with their applications and products. Read complete Disclaimer Notice at: www.littelfuse.com/disclaimer-electronics.



Expertise Applied Answers Delivered



Littelfuse.com